accenture

consulting | technology | outsourcing

Mobile World Congress 2012 Always On. Always Connected.

Being everywhere can help your business go anywhere.

High performance. Delivered.

Mobility Trends that Will Define the Next Decade

- ... i

Lars Kamp

TTT-TRACK

Thank you for organizing #bobmwc!







Platform Proliferation

Cloud Cornucopia

App Avalanche

Commodity Computing

Architecture Approaches

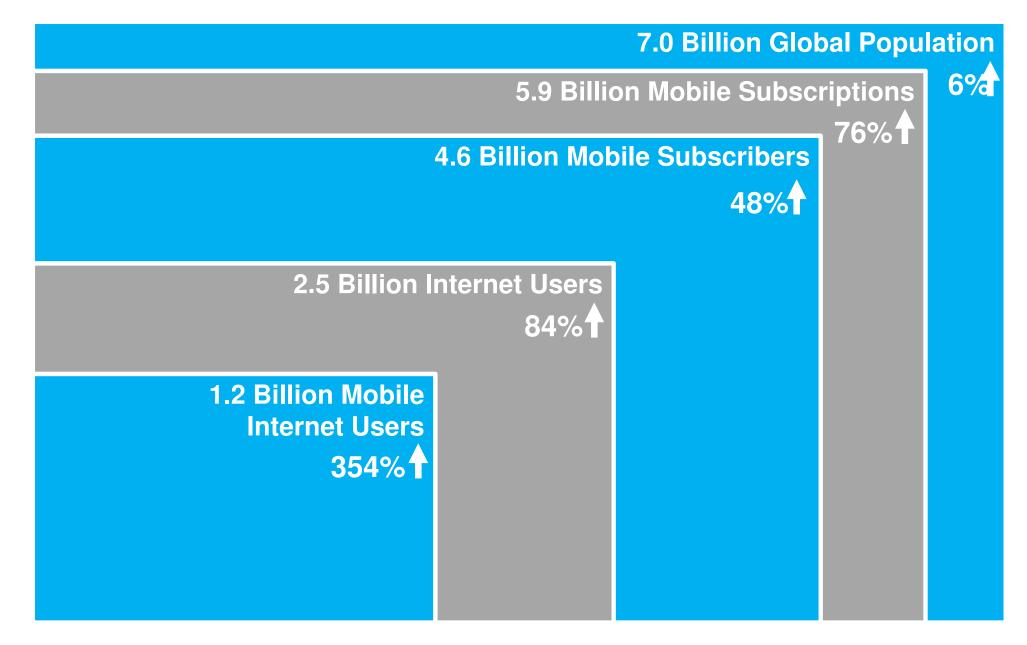
Fast Forward

Platform Proliferation

More and more mobile devices

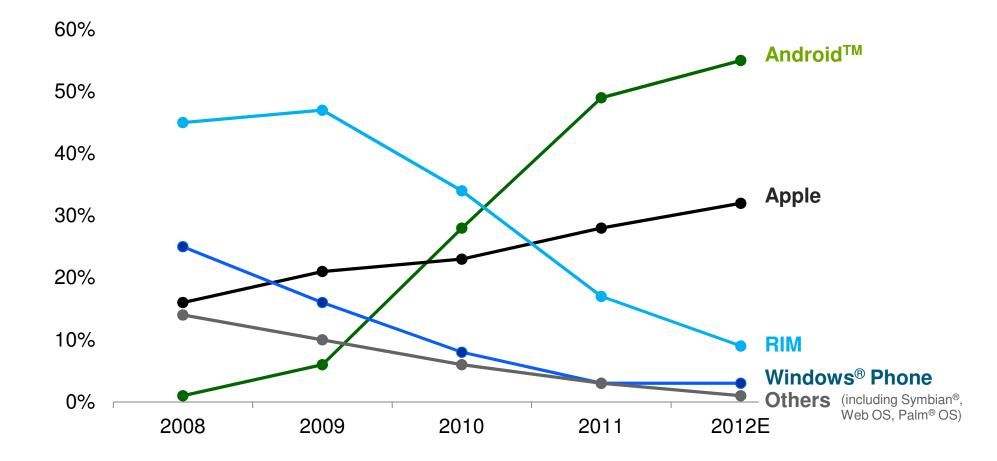
Copyright © 2012 Accenture. All rights reserved.

The Digital World in 2012: Growth since 2007



Source: United Nations, ITU, Gartner, Portio Research, Accenture analysis. Copyright © 2012 Accenture All rights reserved.

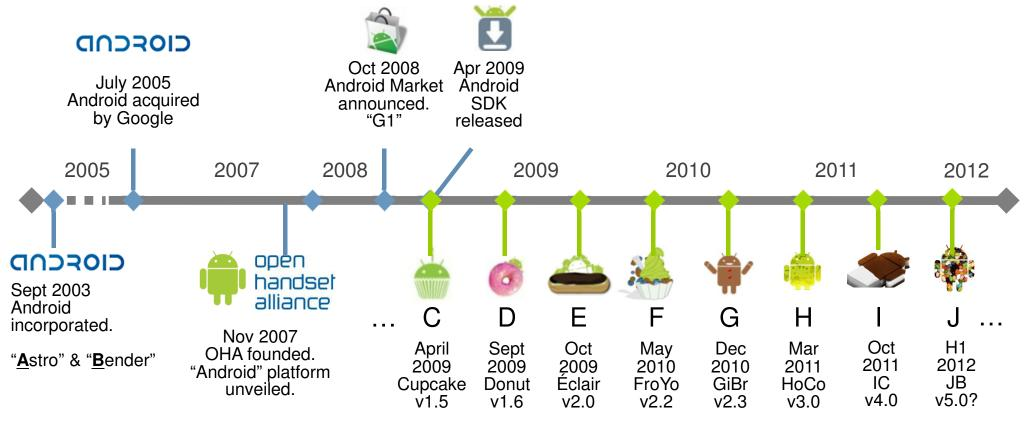
Smartphones: A two-horse race with potential for 3rd Share of Global Mobile Installed Base of Smartphone OS



Source: Gartner. Copyright © 2012 Accenture All rights reserved.

Android iterating 2x per year ... One major dessert every six months

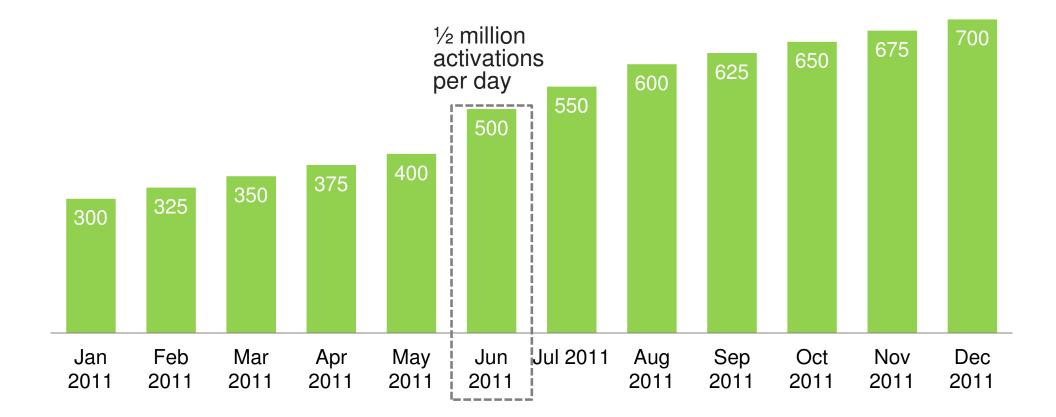
History of Android



... with rapid ecosystem adoption One OEM and SemiCo at a time

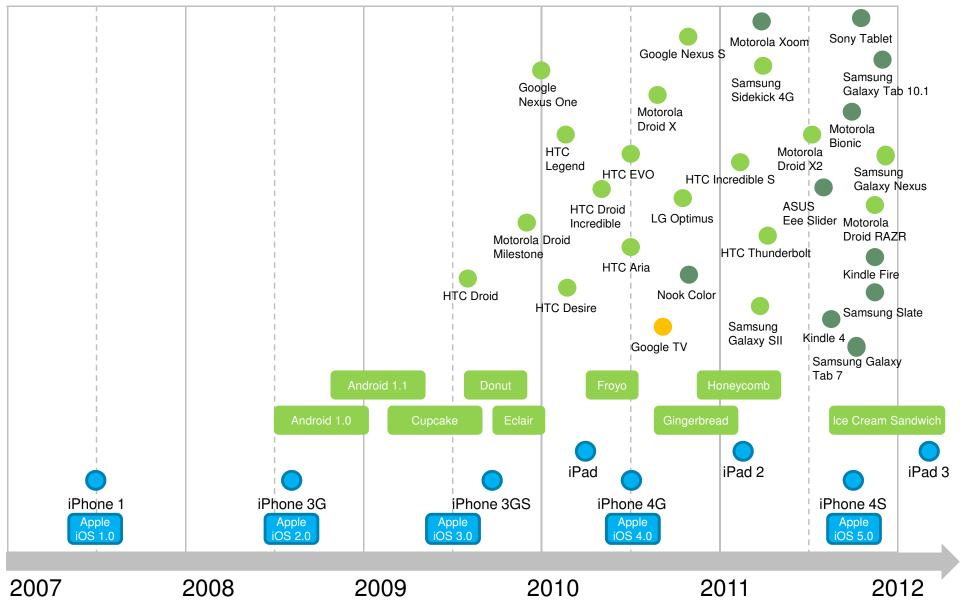


Source: pdadb.net; Chart created and compiled by Accenture, 2012. Copyright © 2012 Accenture All rights reserved. Google's mobile business: towards 1m activations / day Monthly AndroidTM Device Activations 2011, Thousands per day



Source: Androinica, Engadget, Google, IDC, TechCrunch, Accenture analysis. Copyright © 2012 Accenture All rights reserved.

Platform proliferation Explosion of OS versions and device flavors



Source: Jeff Haynie / Appcelerator.

Copyright © 2012 Accenture All rights reserved.

Cloud Cornucopia

Abundance of computing power in the cloud

Copyright © 2012 Accenture. All rights reserved.

Burden Water Wheel: 370 kW 1851 - to Burden Iron Works Plant in Troy (NY), 60ft away

Source; Smithsonian, Nicholas Carr.

Adam's Plant: **37,000 kW** 1895 - to Buffalo (NY), 22 miles away

3 12

Times Square

NASDAN


SOU

Corporation

Panasonic


THE

BB EVEN



"In addition to making raw computer power available in a convenient economical form, a computer utility would be concerned with almost any service or function which could in some way be related to the processing, storage, collection and distribution of information."

The Challenge of the Computer Utility, 1966



Facebook Data Center: 100,000s of CPUs

CONTRACTOR OF A DAMAGE

1000

W

Multi-\$B investments into data centers Massive, "off-deck" geo-distributed computing power

Facebook



Prineville, OR USA

Apple



Maiden, NC USA

Yahoo



Lockport , NY USA

Amazon



Morrow, OR USA

Google



The Dalles, OR USA

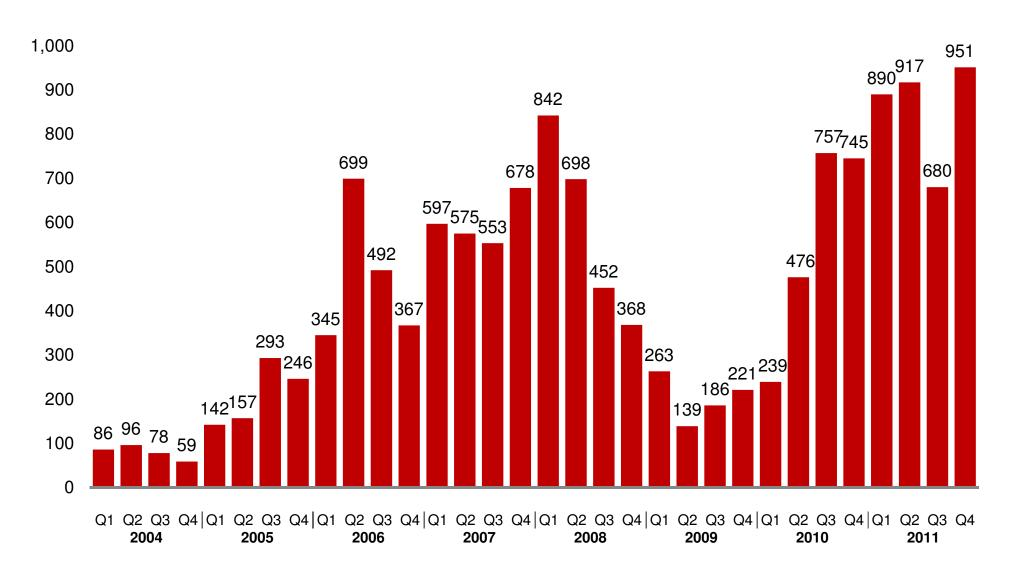
Microsoft



Dublin, Ireland

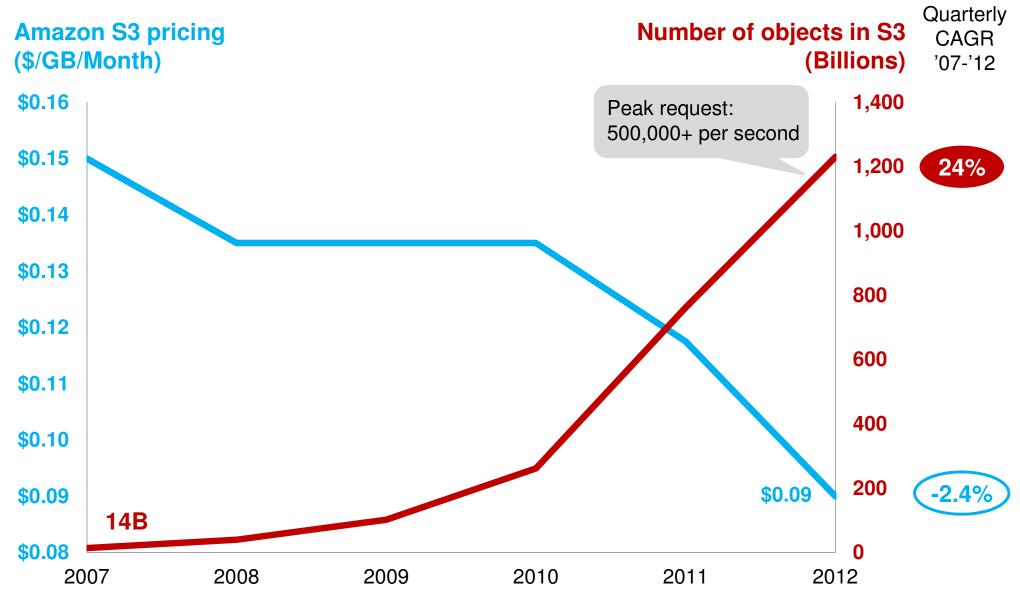
Source: Data Center Knowledge; Accenture analysis, 2012. Copyright © 2012 Accenture All rights reserved.

Google's major Capex in Cloud build-out Google Inc. Quarterly Capex, Q1 2004 – Q2 2011, Million USD



Source: Google SEC filings, Accenture analysis. Copyright © 2012 Accenture All rights reserved.

Exponential growth in the cloud Amazon.com S3 pricing vs. objects stored, 2007-2012



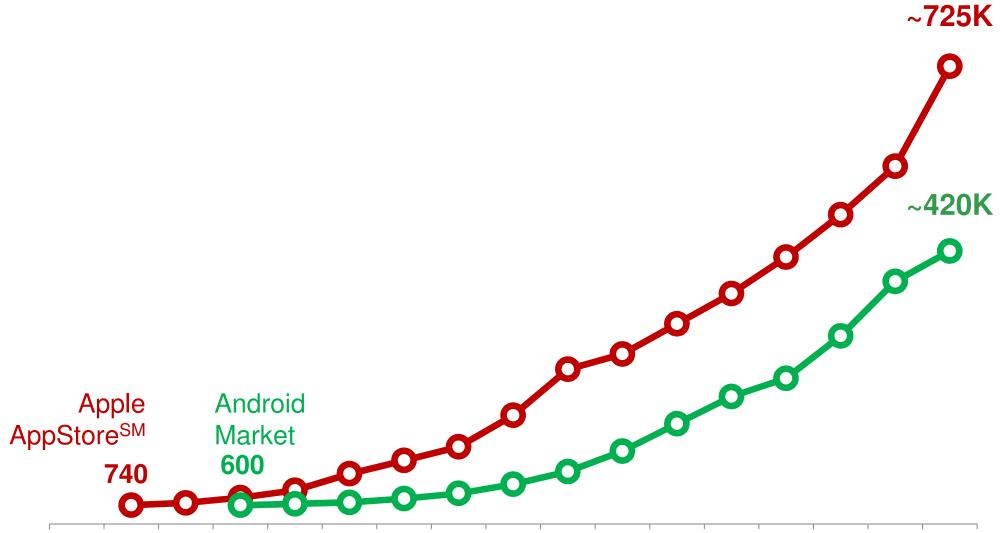
Source: Amazon AWS Blog, University of Washington; Chart created and compiled by Accenture, 2012. Copyright © 2012 Accenture All rights reserved.

App Avalanche

Appification of everything

Copyright © 2012 Accenture. All rights reserved.

The App Store economy Catalog size Apple AppStoreSM & Android Market, by quarter



Q1'08 Q2'08 Q3'08 Q4'08 Q1'09 Q2'09 Q3'09 Q4'09 Q1'10 Q2'10 Q3'10 Q4'10 Q1'11 Q2'11 Q3'11 Q4'11 Q1'12

Source: Apple, Google, Xyologic; Chart created and compiled by Accenture, 2012. Copyright © 2012 Accenture All rights reserved.

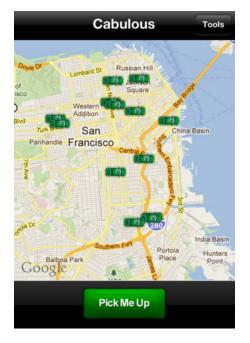
"Appification" of people, things, machines, real estate Software replacing everything

People Cabulous

Things Mercedes-Benz mbrace Chase Mobile

Machines











replacing Dispatchers

replacing Keys

replacing ATMs

replacing your Corner Car Wash

Source: iPhone screenshots; Accenture analysis, 2012. Copyright © 2012 Accenture All rights reserved.

Mobile applications + Cloud = Consumerization Software disrupting incumbent business models across the board

Done

Transport **RelayRides**







Welcome

Breezy allows you to easily print

any document to any printer.

1) Open your document using

2) Select one of your printers or one of the many printers

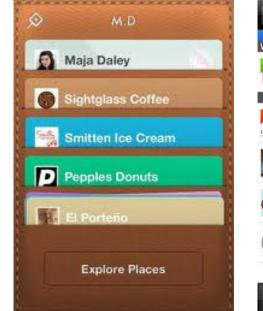
in our partner network.

3) That's it ... you're done! It's that easy with Breezy.

the Breezy "Open In" button and select Breezy.

Finance Square

Real Estate LiquidSpace



27 Filter Any space - Nearby Now Where I Work: NextSpace Coworking Santa... 101 Cooper St., Santa Cruz, CA., \$> 1.4 miles Nearby: 2201 Mission St, Santa Cruz Cosmic Design 501 Swift St., Santa Cruz, CA.. \$> COSMIC 00.4 miles The Abbey 350 Mission St., Santa Cruz, CA... 9 1.2 miles 0 0 0 > Lulu Carpenter's 1545 Pacific Ave., Santa Cruz,.... 1.4 miles 2 0 > Verve Coffee Roasters > 816 41st Ave., Santa Cruz, CA. 4.4 miles 0 0

0

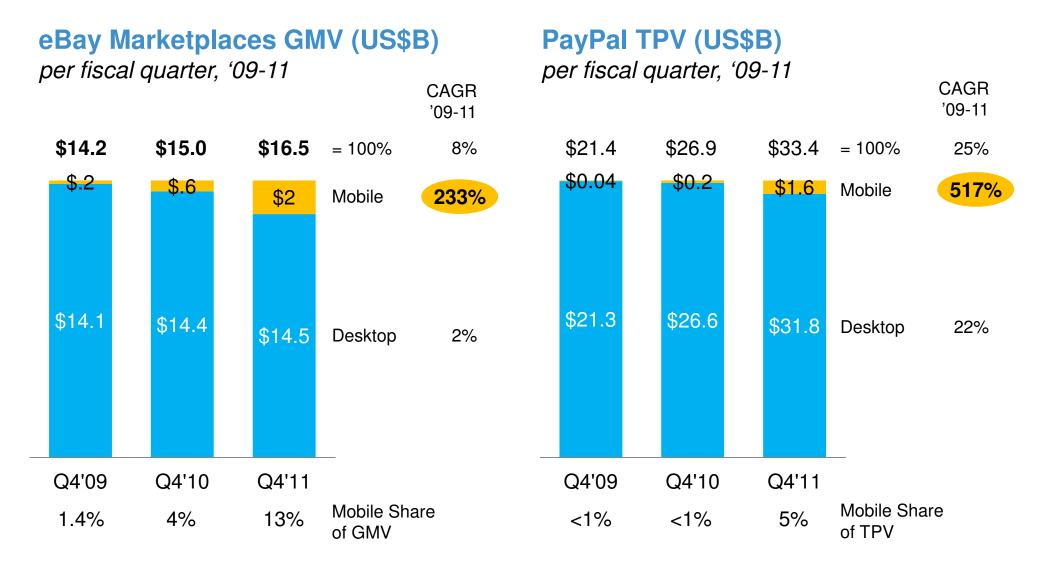
Cars



Payments

Office space

eBay: Transformation to a mobility company Accelerating volume growth for eBay's mobile apps.



Source: eBay SEC filings & earning calls; Chart created and compiled by Accenture, 2012. GMV = "Gross Merchandise Value"; TPV = "Net Total Payment Volume".

Copyright © 2012 Accenture All rights reserved.

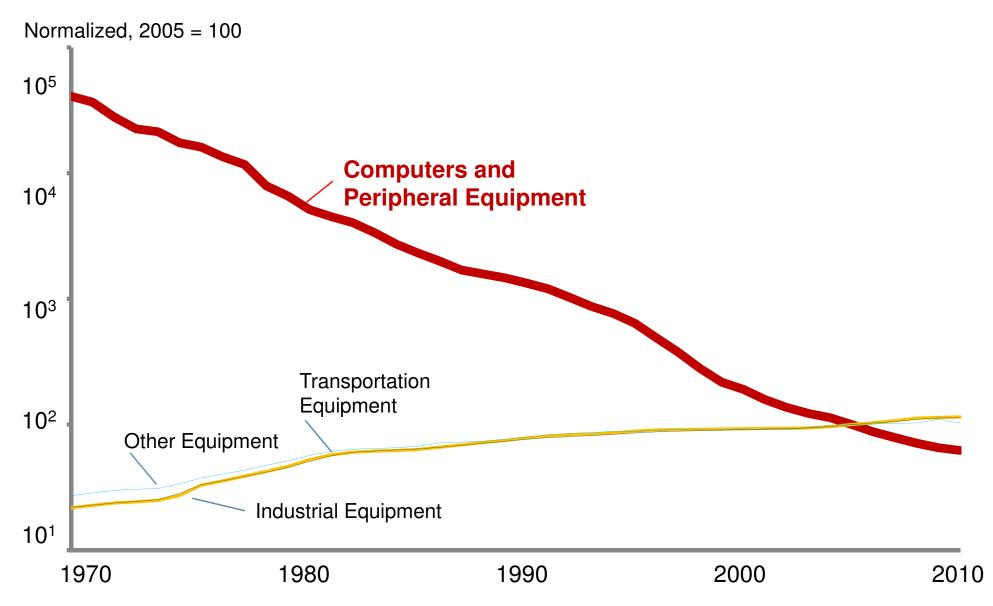
N KARTER

Commodity Computing Shift in enterprise IT consumption to "XaaS"

1111

Copyright © 2012 Accenture. All rights reserved.

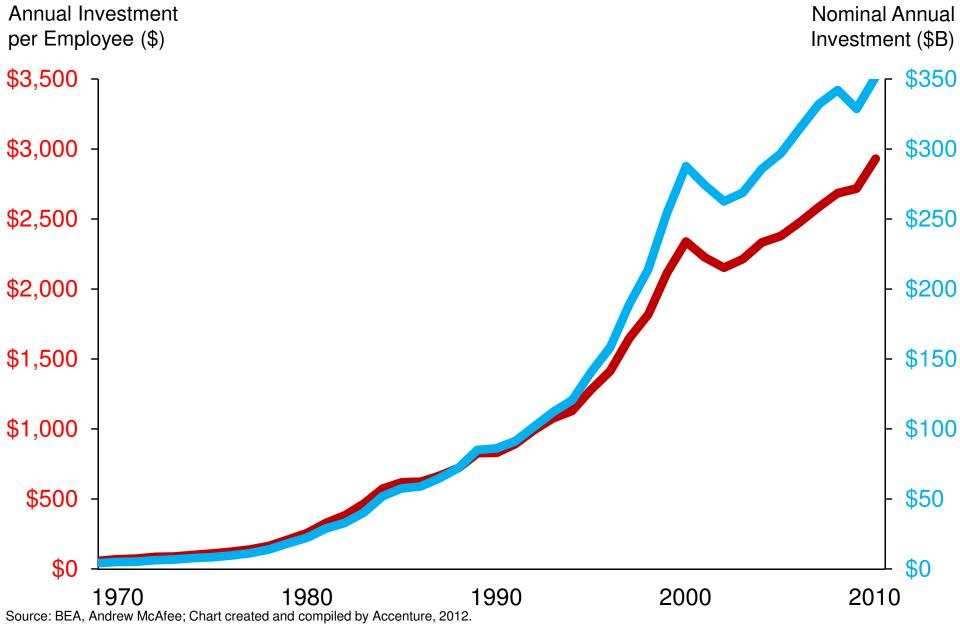
Cost of computing coming down exponentially US Asset Price Index, 1969 – 2010



Source: BEA, Andrew McAfee; Chart created and compiled by Accenture, 2012.

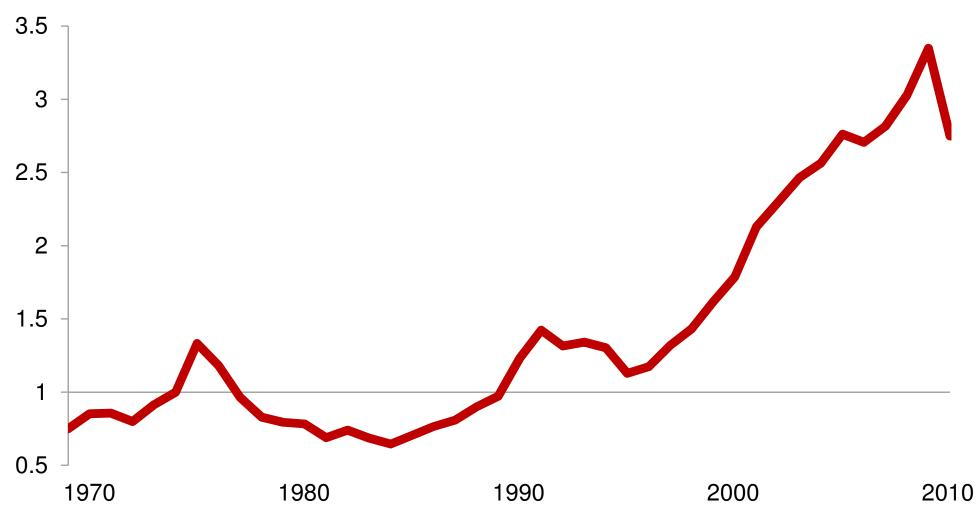
Copyright © 2012 Accenture All rights reserved.

Increasing enterprise IT consumption US IT Investment, 1969 – 2010



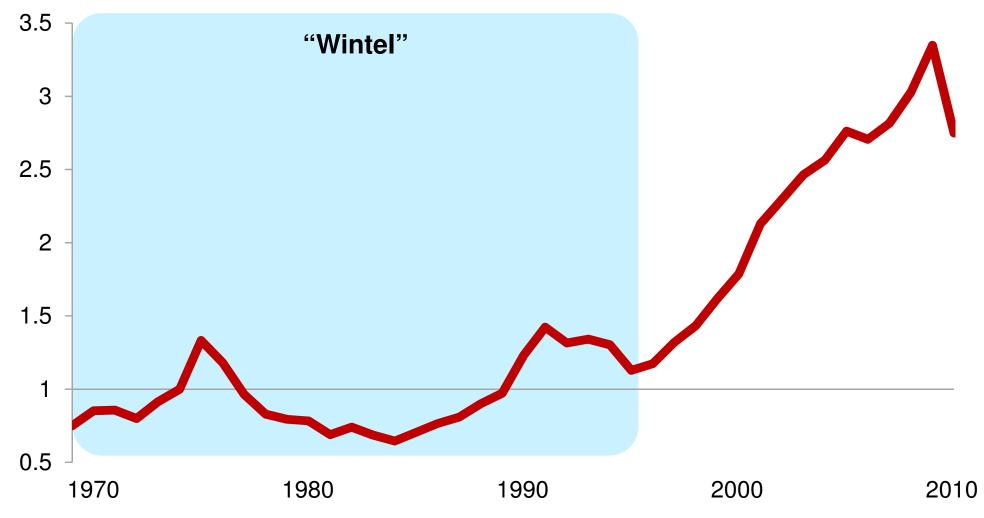
Copyright © 2012 Accenture All rights reserved.

US IT Investment, 1969 – 2010 SW : HW Ratio



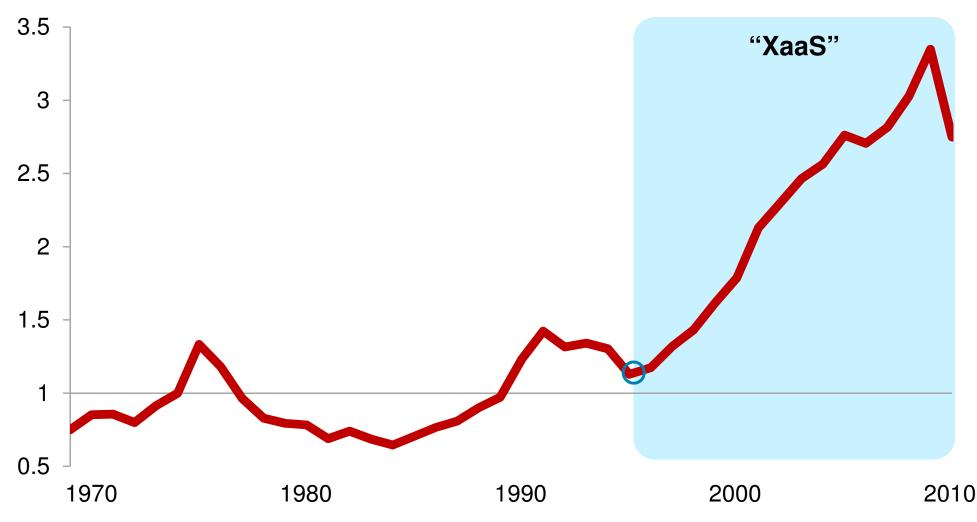
Source: BEA; Chart created and compiled by Accenture, 2012. Copyright © 2012 Accenture All rights reserved.

US IT Investment, 1969 – 2010 SW : HW Ratio



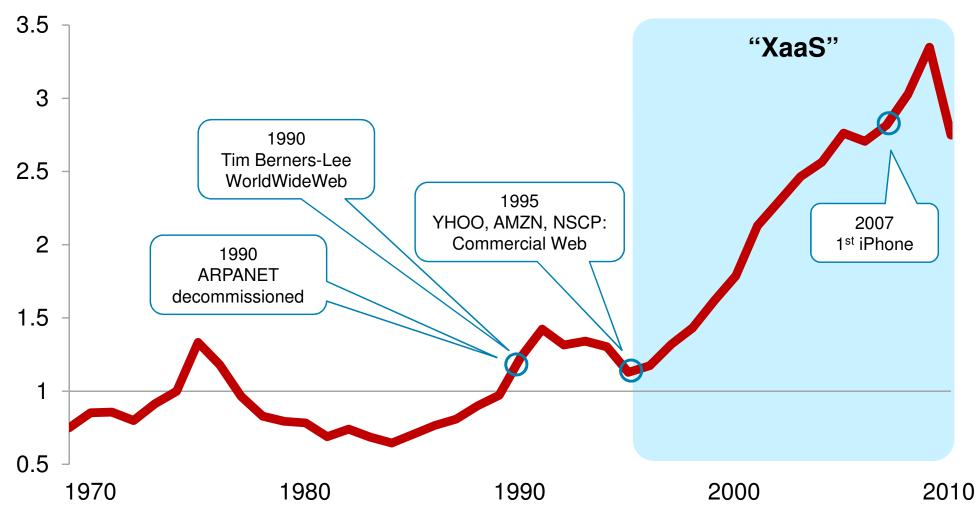
Source: BEA; Chart created and compiled by Accenture, 2012. Copyright © 2012 Accenture All rights reserved.

US IT Investment, 1969 – 2010 SW : HW Ratio



Source: BEA; Chart created and compiled by Accenture, 2012. Copyright © 2012 Accenture All rights reserved.

US IT Investment, 1969 – 2010 SW : HW Ratio



Source: BEA; Chart created and compiled by Accenture, 2012. Copyright © 2012 Accenture All rights reserved.

Architecture Approaches Paradigm shift in the way IT is built

Copyright © 2012 Accenture. All rights reserved


The 3 pillars driving mobility & cloud computing Operating principles of market leaders



Open Source

"We regularly contribute software source code under open source licenses and have made other technology we developed available under other open licenses, and we include open source software in our products."

Facebook S-1 Filing



Open Standards

"Though iOS is proprietary, we strongly believe that all standards pertaining to the web should be open. Rather than use Flash, Apple has adopted **HTML5**, **CSS and JavaScript – all open standards**."

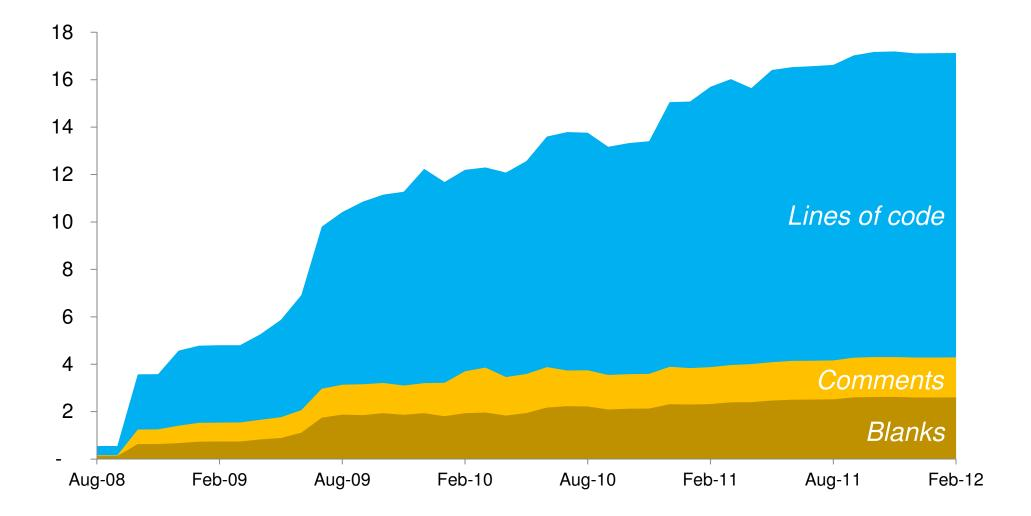
Steve Jobs



APIs

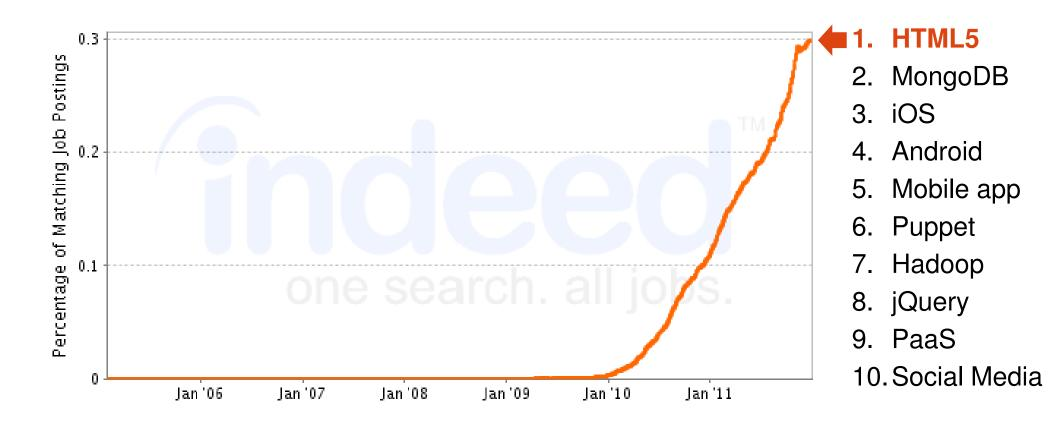
"All interfaces must be designed from the ground up to be externalizable. The team must plan and design to **expose the interface to developers in the outside world**. No exceptions. Anyone who doesn't do this will be fired." Jeff Bezos

Open Source: Evolution of Android's code base From 3.6M to 17.1M lines in the code base in 3.5 years

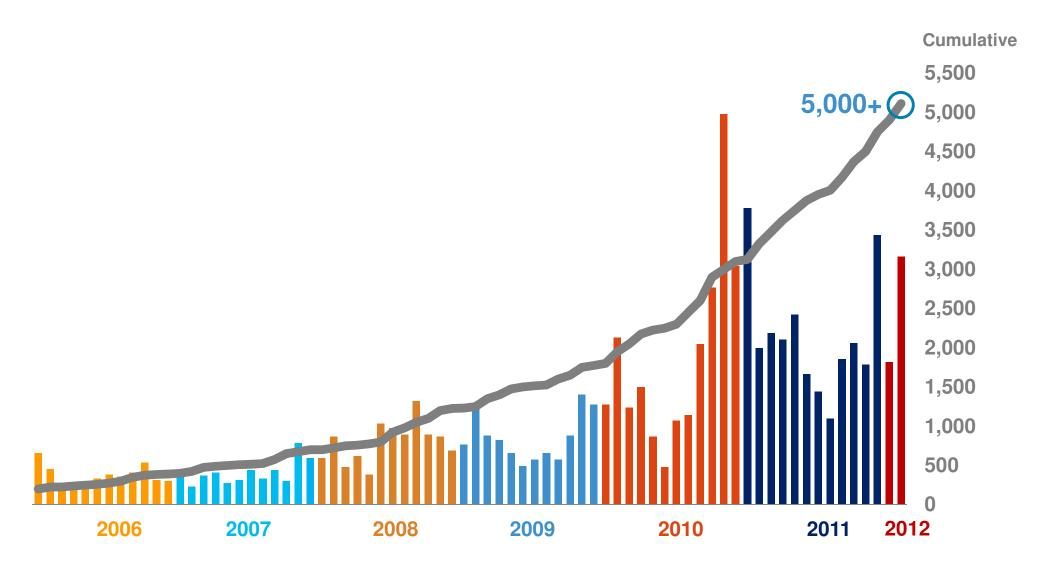


Copyright © 2012 Accenture All rights reserved.

"HTML5" – fastest growing keyword in job postings Job trends from Indeed.com

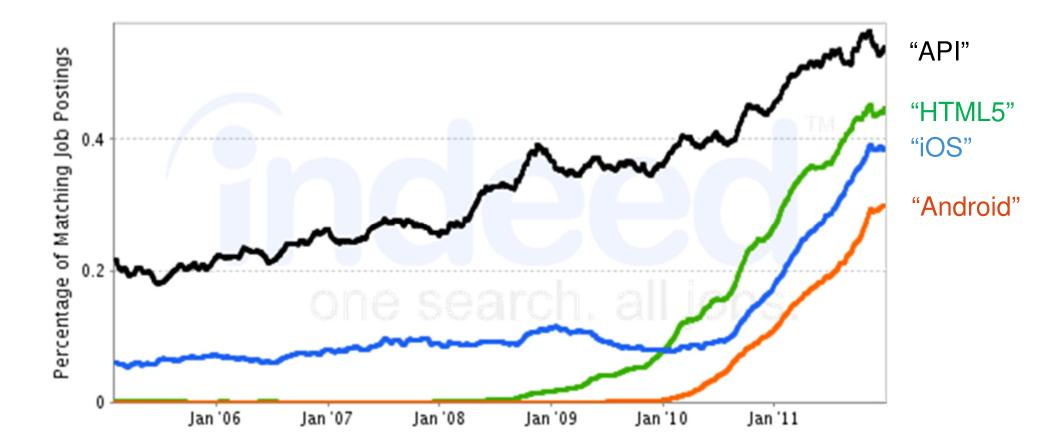


APIs – the new currency "Programmable Web", number of published APIs per month, 2006-2011



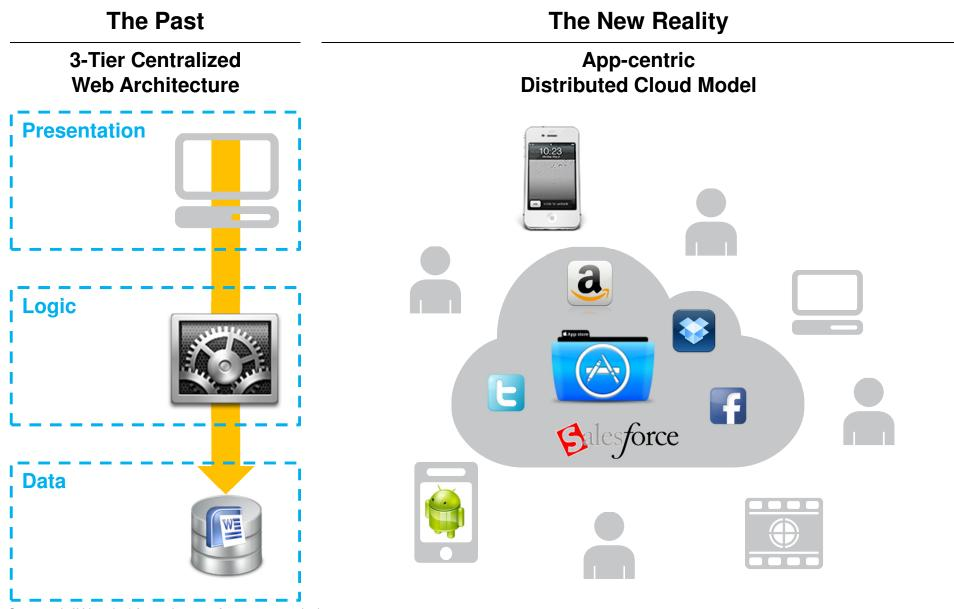
Source: Programmable Web; Chart created and compiled by Accenture, 2012. Copyright © 2012 Accenture All rights reserved.

Putting it all together: shift in "hot skills" Something's cookin'...



Source: Indeed Job Trends. Copyright © 2012 Accenture All rights reserved.

Shift in architecture paradigms From vertical silos to ...



Source: Jeff Haynie / Appcelerator, Accenture analysis.. Copyright © 2012 Accenture All rights reserved.


Shift in architecture paradigms Running a building vs. running a city

The Past

Running a Building Stove Pipes

The New Reality

Running a City Platforms





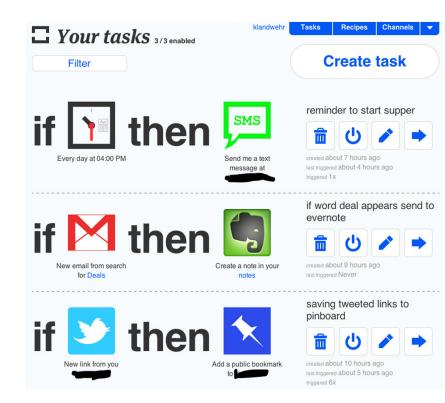
Source: Getty Images. Copyright © 2012 Accenture All rights reserved.

Fast Forward


Apps & connected devices transforming our lives and society

From appification to task-centric instrumentation Channels, triggers, actions

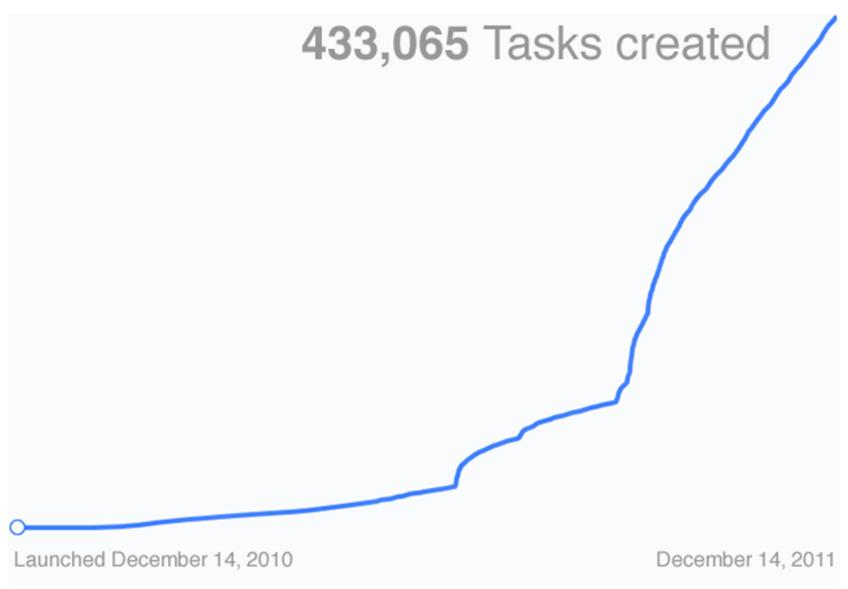
ifttt



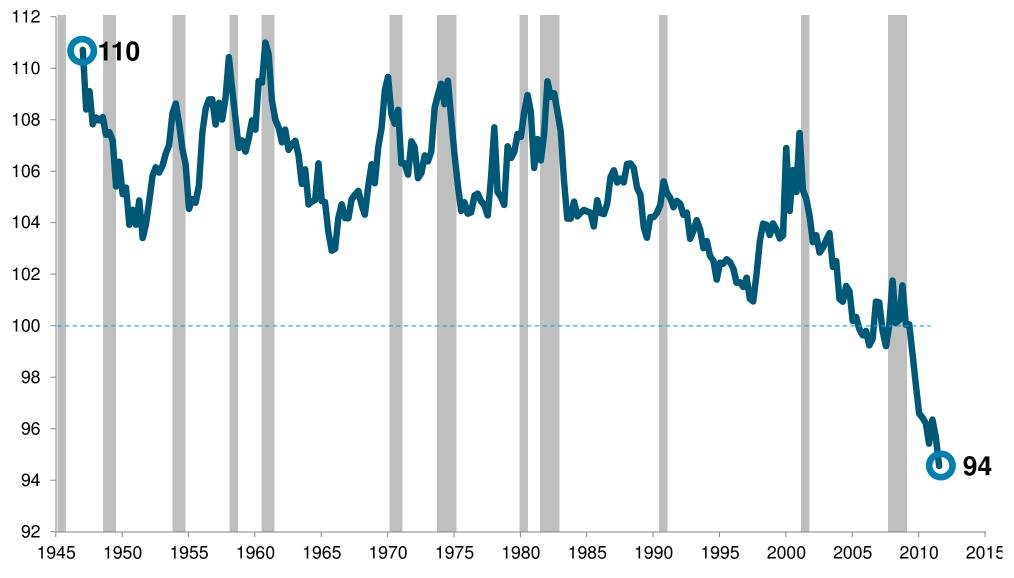
Twine



ifttt uptake during 2011 Early experiment in instrumentation



Decreasing share of labor in the age of connected devices Nonfarm Business Sector: Labor Share (Index 2005 = 100)



Source: U.S. Department of Labor, Federal Reserve Economic Data St. Louis Fed; Andrew McAfee, Accenture analysis. Shaded areas represent recessions. Copyright © 2012 Accenture All rights reserved.

accenture


consulting | technology | outsourcing

Mobile World Congress 2012 Always On. Always Connected.

Being everywhere can help your business go anywhere.

High performance. Delivered.





Rights to trademarks referenced herein, other than Accenture trademarks, belong to their respective owners. We disclaim proprietary interest in the marks and names of others.

Treatente